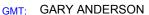


MONTHLY MEMBERSHIP PROGRESS REPORT

District 11 A2

Results as of: 5/31/2014

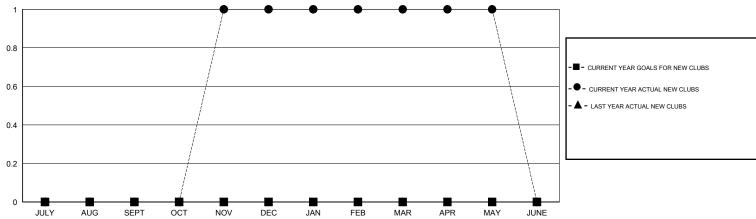


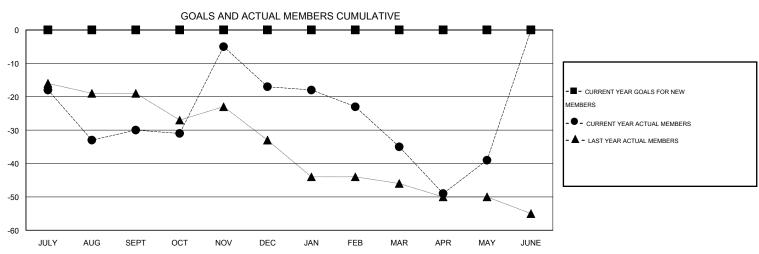
LOCATION MICHIGAN

 $\mathsf{GMT}\;\mathsf{CA}\;1$

Clubs					Members				
	RESU	LTS FOR 2013-2014				RESU	JLTS FOR 2013-2014		
QUARTER	NEW CLUB GOAL	ACTUAL NEW CLUBS	ACTUAL DROPPED CLUBS	ACTUAL NET GAIN/ LOSS	QUARTER	NEW MEMBER GOAL	ACTUAL TOTAL MEMBERS ADDED	ACTUAL DROPPED MEMBERS	ACTUAL NET GAIN/ LOSS
JULY/AUG/SEPT	0	0	1	-1	JULY/AUG/SEPT	0	10	40	-30
OCT/NOV/DEC	0	1	0	1	OCT/NOV/DEC	0	55	42	13
JAN/FEB/MAR	0	0	0	0	JAN/FEB/MAR	0	17	35	-18
APR/MAY/JUNE	0	0	0	0	APR/MAY/JUNE	0	21	25	-4

GOALS AND ACTUAL NEW CLUBS CUMULATIVE





DROPPED CLUBS: 1		30 CLUBS OF 42 ADDED 1 OR MORE NEW MEMBERS	GENDER DISTRIBUT MALE FEMALE	TION 1,101 (76.51%) 338 (23.49%)
DROPPED MEMBERS				
DECEASED	32	CLICK HERE FOR HEALTH_	FAMILY UNIT MEMBERS	178
OTHER	110	ASSESSMENT DATA	HEAD OF HOUSEHOLD	
TOTAL	142		NON-HEAD OF HOUSEHOLD	91